



BASIC SERIES

- 80Nm torque output makes the Series 80 perfect for slightly larger size ball valves and butterfly valves.
- Introduces 'Wiring Box' and removes pre wired cable.
- Multi Voltage 24VAC/DC or 95-265VAC voltage range, reducing stock required to be held to cover possible on site voltages.
- Fast Acting option of 6 second version available. Standard run time is around 10 -12 seconds.
- Available with internal super capacitor fitted for Failsafe functionality.

Technical Specifications

Rated Torque Nm (in.lbs):	90Nm Break (796) / Run 80Nm (708)	Enclosure:	PC+ PET Plastic Housing ** IP67/Nema 4X						
ISO 5211:	F05/07 x 17mm Output Drive	LED Status Light:	Yes, RGB Open, Close, Alarm.						
Voltage Range:	24VAC/DC, 95-265VAC, 12VDC	Run Time no load:	10-12 seconds						
Connecting Cable:	2 x M14 Conduit Wiring Box	Weight:	2.2Kg (plastic) 3Kg (aluminium)						
Working Angle Range:	0-270 degrees. Set via internal cams.	Temperature Range:	-20 > +80C ***						
Duty Cycle:	75% rated	Shock Resistance:	<300m/S2						
Sound Power Level:	Max50dB(A)	Vibration Rating:	10 to 55Hz, 1.5mm double amplitude						
Position Indicator:	Mechanical Dome Window. As above	Installation :	Vertical/Horizontal - not underslung						
Withstand Voltage:	500VAC for 1 minute	Maintenance:	Maintenance Free - do not remove cover						
Insulation Resistance:	100MΩ/ 500VDC	Approvals:	TUV CE & EMC Certified, REACH, RoHS****						
Explosion Proof: No, not to be used in a hazardous location. Can only be used in safe area applications.									

Series 80 doesn't have pre wired cable. Customer to supply and fit own cable as required. However, we can supply prewired, speak to your sales representative.

PC+PET plastic cover as standard. Aluminium cover also available. **

Note that we can extend the lower temperature range through special lubricant and grease and upgraded heater system. Speak to your sales representative. ***

AVA has began the process to have all of our electric actuators approved for UL and CSA

Main Ordering Codes for Basic Series: *indicates standard options for stock product

		5					1				1				
	Series > Function >		Voltage >		Housing >		Heater >		Wiring >		Output Drive>				
В	Basic	80	On Off	1	220VAC	Ρ	PC+PET*	н	Included*	А	3 wire SPST	17	17mm*		
		84	Failsafe	2	110VAC	A	Aluminium	0	Without	В	3 wire SPDT*				
		819	Hi Speed	3	24VAC					G	2 wire				
				4	24VDC		*For single voltage actuators, the actuator will not have an LED light. For age actuators the LED is standard. For 1 second operation, this is only						or multi volt- availa-		
				5	95-265VAC*	ble	·				ors are as standard		supplied		
				6	24VAC/DC*										
				7	12VDC	1					English version. Availa	ble in Spar	ish		

Example : B846-PHB-17



Join the orange and grey revolution



SMART SERIES

- Introduces OLED screen with colour display, providing the user with visual display
 of actuator status including any Alert conditions that might occur.
- SmartMenu provides onboard Firmware and enables user to change certain parameters in the actuator including speed, angle, accuracy.
- Local Control as standard allows the user to operate the actuator open > close via the touch buttons.
- Increased functionality including Modulating, Failsafe Modulating, Modulating Hi Speed, Modbus RS485/RTU, Multi Turn and Timer series.



Version 001: 3/10/22 subject to change without notice

Technical Specification	DNS:									
Rated Torque Nm (in.lbs):	90Nm Break (796) / Run 60/80Nm (708)	Alarm Relay:	Yes, option for fault alarm output							
ISO 5211:	F05/07 x 17mm Output Drive	LED Status Light:	Yes, RGB Open, Close, Alarm.							
Voltage Range:	24VAC/DC, 95-265VAC, 12VDC	Run Time no load:	10-12 seconds							
Connecting Cable:	2 x M14 Conduit Wiring Box	3 Position Function:	Yes, setup via SmartMenu firmware							
Working Angle Range:	0-270 degrees. Set via digital encoder. Working angle can be digitally set via SmartMenu firmware.									
Duty Cycle:	75% rated - 100% rated for Modulating	Brushless Motor:	Yes, DC brushless motor							
Sound Power Level:	Max50dB(A)	Modulating Control:	Pre set at factory where applicable							
Position Indicator:	Mechanical connected to digital encoder sensor	for accurate position se	ensing.							
Local Control:	Yes via SmartMenu using touch buttons	Reverse Acting:	Yes, set via SmartMenu							
Speed Control:	PWM or PULSE speed control via SmartMenu	Fail to 3rd Position:	Yes, set via SmartMenu							
Explosion Proof:	No, not to be used in a hazardous location. Can only be used in safe area applications.									

** See previous page for details on options available on pre wired cable lengths, temperature rating, cover and upcoming approvals.

Main Ordering Codes for Smart Series: *indicates standard options for stock product

Example : S8026-6PHP-17

Sei	Series > Function >			Voltage >		Housing >		Heater >		Wiring >		Output Drive >	
S80	Smart	10	On Off	4	24VDC	Ρ	*PC+PET	н	*Included	E	*3 wire SPDT	17	*17mm
		14	Failsafe		95-265VAC*	А	Aluminium	0	Without	Ρ	4-20mA		
		19	19 Hi Speed		24VAC/DC*					U	0-10V	Ala	arm Relay>
		25	Modulating	7	12VDC					V	2-10V	А	Alarm
		26 Modulating Failsafe				J				W	RS485 Modbus		
		29	Modulating Hi Speed	_	New fe			0.5			oducts that will enable	1	



New reature, we are adding a UR label to all of our products that will enable users of our product to have quicker and more direct access to support documents via our new purpose built QR website. Simply scan the QR code using your Smart phone camera and you will be taken directly to the specific actuator you have on site and will have access to Technical Datasheets, Firmware guides and product support videos.

Modbus On Off

Modbus Failsafe

Modbus Modulating

31

34

technical@avactuators.co.uk



POWER & WIRING

All you need to know for sizing the correct power supply for the actuators you are installing including the power requirements when the actuator is running and what we would call Peak or maximum power requirements.

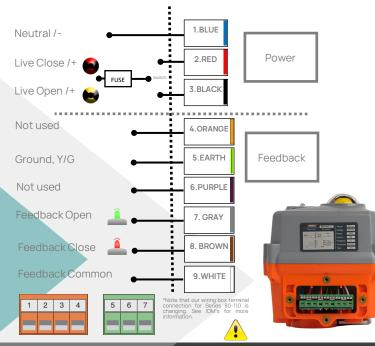


Version 001: 3/10/22 subject to change without notice

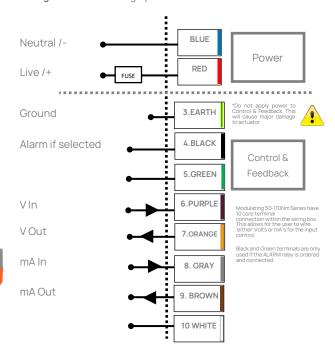
Power Ratings for most common series: including run torque and peak current for sizing power supply (* Failsafe Models have torque of 60nM)

Code	Voltage	Power	Time	Fuse	Peak	Code	Voltage	Power	Time	Fuse	Peak
B805-PHB-11	95-265VAC	60W	10s	4A	3A	S8025-5PHP/U-11	95-265VAC	60W	10s	4A	3A
B806-PHB-11	24VAC/DC	60W	10s	4A	3A	S8025-6PHP/U-11	24VAC/DC	60W	10s	4A	3A
B845-PHB-11*	95-265VAC	60W	10s	10A	3A	S8026-5PHP/U-11*	95-265VAC	60W	10s	10A	3A
B846-PHB-11*	24VAC/DC	60W	10s	10A	3A	S8026-6PHP/U-11*	24VAC/DC	60W	6s	10A	3A
B8195-PHB-11	95-265VAC	60W	6s	10A	3A	S8029-5PHP/U-11	95-265VAC	60W	6s	10A	3A
B8194-PHB-11	24VDC	60W	6s	10A	3A	S8029-4PHP/U-11	24VDC	60W	10s	10A	3A
S8010-5PHE-11	95-265VAC	60W	10s	4A	3A	S8031-5PHW-11	95-265VAC	60W	10s	4A	3A
S8010-6PHE-11	24VAC/DC	60W	10s	4A	3A	S8031-6PHW-11	24VAC/DC	60W	10s	4A	3A
S8014-5PHE-11*	95-265VAC	60W	10s	10A	3A	S8034-5PHW-11*	95-265VAC	60W	10s	10A	3A
S8014-6PHE-11*	24VAC/DC	60W	10s	10A	3A	S8034-6PHW-11*	24VAC/DC	60W	10s	10A	3A
S8019-5PHE-11	95-265VAC	60W	6s	10A	3A	S8035-5PHW-11	95-265VAC	60W	10s	4A	3A
S8019-4PHE-11	24VDC	60W	6s	10A	3A	S8035-6PHW-11	24VDC	60W	10s	4A	3A

Standard On Off, Failsafe and Hi-Speed Open/Close Wiring: Additional wiring options available online.



Standard Modulating including Failsafe and Hi-Speed Wiring: Additional wiring options available online.




Our complete range covers 10-400Nm

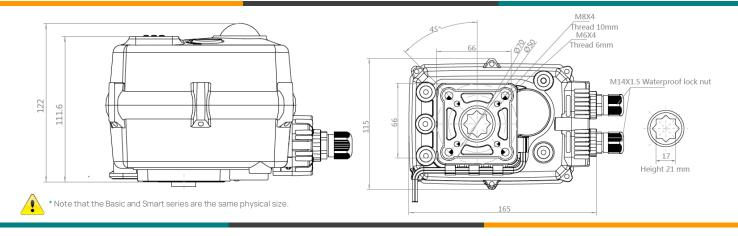


MATERIALS & DIMENSIONS

Below are the materials of construction, including any options available for this specific series. Dimensional drawing can also be found below detailing key dimension details including ISO 5211 mounting details.

Version 001: 3/10/22 subject to change without notice







WE iPU[®] Connector



We are able to supply our actuators with a prewired cable with IP67/68 weatherproof rated plug and play connector. We can supply both male and female connectors with a pre determined cable length required. We are able to terminate the cable for your PLC as required, loose for you to terminate or with a panel mount connector for example. Options include screw terminal and welded (soldered) connection.

To access our website for additional support documents, contact information and latest news, simply scan the QR code. You can find our list of official distributors at our website.



technical@avactuators.co.uk